

BIRD MODEL 5012

BIRD'S SITE MANAGEMENT SOLUTIONS FOR POWER MEASUREMENT

When combined with a Model 5000-EX¹, Site Analyzer², or a Personal Computer³, the Wideband Power Sensor becomes an integral part of a very robust and sophisticated power measurement solution, spanning a large range of frequencies (350MHz to 4000MHz).

FEATURES:

- EASY to use
- Multifunction
- Competitive price
- Wide dynamic range
- Direct connection to PC, Digital Power Meter or Site Analyzer -NO BLACK BOX !!!!
- 30dB Directivity -Up to 3GHz; 28dB up to 4GHz
- Directional Forward and Reflected Power
- NO Elements required!



MEASUREMENT MODES:

- True Average Power
- Crest Factor
- Average Burst Power
- CCDF
- Peak Power

SPECIFICATIONS:	
Frequency Range:	350MHz- 4.0GHz
Maximum Power	150 Watts Average, 400 Watts Peak
USB & RS-232 Connection	(see Page 2 for more details)
Insertion Loss:	<0.05dB to 1GHz <.1dB to 4.0 GHZ
Insertion VSWR	<1.05 to 2.5GHz <1.10 to 4.0 GHz

MARKETS:

- TETRA / P25 (350-450 MHz)
- Two-Way Radio (UHF, analog and digital)
- Trunking
- Cellular, PCS, 3G(800 MHz, 1.9 GHz analog and digital, also 2.5G and 3G CDMA and WCDMA operating in various bands from 1700 to 4 GHz)
- TDMA, GSM, CDMA, WCDMA, etc..

- Paging Cellular Telephone Paging (900 MHz, 1800 MHz)
- Wireless Local Loop (3.5 to 3.7 GHz)
- Transportation, Industrial, etc...
- ISM (Semiconductor, Medical, 2.45 GHz)
- Tactical Military Communications
- Radar

- 1. Not compatible with the legacy model 5000
- 2. Compatible with all Site Analyzer Models except the SA-2000, SA-1700, SA-2000A, SA-1700EX
- 3. Requires VPM software (VPM-KIT-NA/E)







BIRD MODEL 5012

SPECIFICATIONS

Sensor Characteristics - General

Frequency Range: 350 MHz to 4 GHz

Power Measurement Range: 0.15 W to 150 W average, 400 W peak (Chart 2) DPM Interface:

Impedance:

50 Ohms (nominal)

Insertion Loss < 0.05 dB up to 1 GHz,

<0.1 dB from 1 GHz to 4.0 GHz

Insertion VSWR: <1.05 up to 2.5 GHz,

<1.10 from 2.5 to 4.0 GHz

Input Connector: N Female Output Connector: N Female

Directivity 30 dB up to 3.0 GHz, 28 dB up to 4.0 GHz

Power Measurement Characteristics - Average Power

Power Measurement Range: 0.15 W to 150 W Peak/Average Ratio: 12 dB maximum

Measurement Uncertainty: $\pm 4\%$ of reading ± 0.05 W, (+15 to +35 C)

 \pm 7% of reading \pm 0.05 W, (-10 to +50 C)

Power Measurement Characteristics - Burst Average Power

Power Measurement Range: 2 to 150 W average

Burst Width: 0.2us to 50 ms, Duty Cycle Entered

1 us to 50 mS, Duty Cycle Measured

Repetition rate: 15 Hz minimum

Duty Cycle: D = Burst Width/Period, 0.001 to 1

Measurement Uncertainty: $\pm 4\%$ of reading $\pm 0.05/D$ W ,

Duty Cycle Entered, (+15 to +35 C) ±7% of reading ± 0.05/D W,

Duty Cycle Entered, (-10 to +50 C) add ±2% of reading if Duty Cycle Measured

Power Measurement Characteristics Crest Factor- Peak-to-Average

Power Measurement Range: 0.15W to 150W

Measurement Uncertainty: Sum of peak and average power uncertainty

Power Measurement Characteristics - Peak Envelope Power

Power Measurement Range: 4.0 to 400 W

Measurement Uncertainty:

 $\pm 7\%$ of reading \pm 0.2 W from 200 us (+15 to +35 C) $\pm 10\%$ of reading \pm 0.4 W from 1 us (+15 to +35 C)

add $\pm 3\%$ of reading if temperature -10 to +15 or +35 to +50 C

add $\pm 1.5\%$ of reading + 0.15W for period > 0.1 seconds

add ±0.1 W for D from 0.001 to 0.1

add $\pm 5\%$ or reading for burst widths less than 1 us add $\pm 10\%$ of reading for burst widths less than 0.5 us

Power Measurement Characteristics - Complementary Cumulative Distribution Function (CCDF)

Measurement Range: 0.1 to 100%
Measurement Uncertainty: ±0.2%
Threshold level range: 2 to 400 W

Level Set Accuracy: $\pm 5\%$ of level $\pm 0.5W$

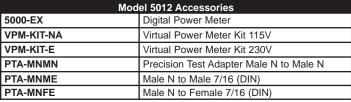
Reflection Measurement Characteristics

Measurement Range: Return Loss, 0.0 to 23 dB

VSWR, 1.15 to 99.9 Rho, 0.07 to 1.0

Minimum Forward Power 0.5W

Accuracy: Chart 1



Interface Specifications:

DPM Interface: EIA-232, 9600 Baud, no parity, 8 data bits, 1 stop bit PC Interface(1): EIA-232, 9600 Baud, no parity, 8 data bits, 1 stop bit

PC Interface(2): USB 1.1 interface

Power Requirements:

USB port: less than one low-power USB load.
DC input connector: 4-18 VDC at less than 0.1A

Data Logging:

Ensemble Size: up to 250 records.

Data Capture: time, forward average or peak power, reflected power

Sampling Interval: 1 to 1000 seconds

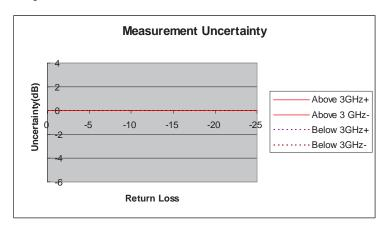
Physical and Environmental Specifications

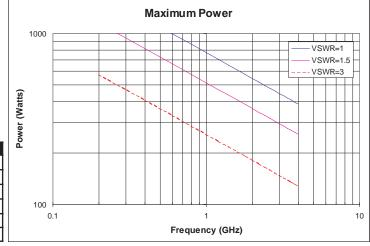
General: Thru-Line power measurement
Operating Temperature: -10° to +50°C (+14° to +122°F)
Storage Temperature: -40° to +80°C (-40° to +176°F)
Mechanical Shock: IAW MIL-PRF-28800F class 3
Vibration: JAW MIL-PRF-28800F class 3
Humidity: 95% maximum (non-condensing)
Altitude: Designed to operate up to 15,000 ft.

Size: 3.78 (4.74) X 4.56 X 1.28 inches without connector

4.74 X 4.56 X 1.28 inches including connectors

Weight: 1.2 lb. maximum







RF Measurement and Management in Your World